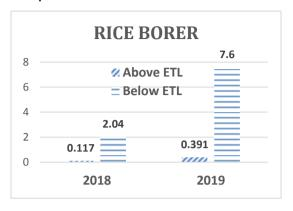
PEST SITUATION ON RICE CROP IN PUNJAB DURING 3RD WEEK OF OCTOBER, 2019

RICE BORERS: On overall Punjab basis 0.391% spots above ETL of Rice Borers

have been observed as compared to 0.117% spots during the same corresponding period of last year, whereas 7.60% spots below ETL have been observed as compared to 2.04% spots during the same corresponding period of last year. It is predicted that its infestation may increase during next week.



District wise percentage of hot spots of Rice Borer

| Sr. | DISTRICT | %AGE |
|-----|--------------|------|
| 1 | BAHAWALNAGER | 9.5 |
| 2 | BAHAWALPUR | 7.0 |

RICE LEAF FOLDER: On overall Punjab basis 0.168% spots above ETL of Rice Leaf

folder have been observed as compared to 0.00% spots during the same corresponding period of last year, whereas 7.38% spots below ETL have been observed as compared to 0.818% spots during the same corresponding period of last year. As this crop is at maturing stage,



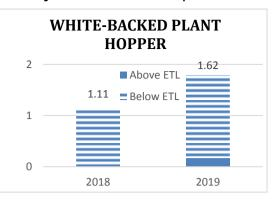
hence its infestation will decrease during next week.

District wise percentage of hot spots of Rice Leaf Folder

| Sr. | DISTRICT | %AGE |
|-----|----------|------|
| 1 | KHANEWAL | 12.5 |
| 2 | LAYYAH | 10.0 |
| 3 | D.G.KHAN | 5.9 |

WHITE-BACKED PLANT HOPPER: On overall Punjab basis 0.17% spots above

ETL of White-back Plant hopper have been observed as compared to 0.00% spots during the same corresponding period of last year, whereas 1.62% spots below ETL have been observed as compared to 1.11% spots during the same corresponding period of last year. It is predicted that its infestation may increase during next week.

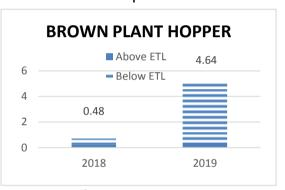


District wise percentage of hot spots of Rice white-backed plant hopper

| Sr. | DISTRICT | %AGE |
|-----|----------|------|
| 1 | LAHORE | 4.9 |

BROWN PLANT HOPPER: On overall Punjab basis 0.39% spots above ETL of

Brown Plant hopper have been observed as compared to 0.23% spots during the same corresponding period of last year, whereas 4.64% spots below ETL have been observed as compared to 0.48% spots during the same corresponding period of last year. It is predicted that its infestation may increase during next week.

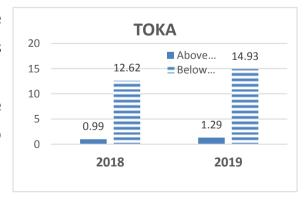


District wise percentage of hot spots of Rice brown plant hopper

| Sr | DISTRICT | %AGE |
|----|-------------|------|
| 1 | NAROWAL | 2.9 |
| 2 | SHEIKHUPURA | 0.7 |

TOKA: On overall Punjab basis 1.29% spots above ETL of Toka have been observed

as compared to 0.99% spots during the same corresponding period of last year, whereas 14.9% spots below ETL have been observed as compared to 12.6% spots during the same corresponding period of last year. As this crop is at maturing stage, hence its infestation will decrease during next week.

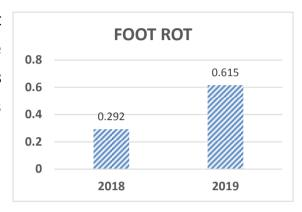


District wise percentage of hot spots of Rice Toka

| Sr. | DISTRICT | %AGE |
|-----|-------------|------|
| 1 | M.B.DIN | 6.7 |
| 2 | NAROWAL | 3.4 |
| 3 | SHEIKHUPURA | 2.7 |
| 4 | LAHORE | 1.6 |
| 5 | HAFIZABAD | 0.9 |

FOOT ROT: On overall Punjab basis symptoms of Foot rot have been recorded,

0.61% spots during the week under report as compared to 0.29% spots during the same corresponding period of last year. As this crop is at maturing stage, hence its infestation will decrease during next week.

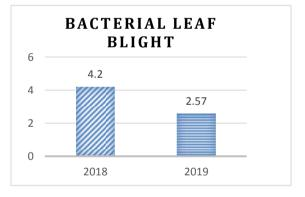


District wise percentage of hot spots of Foot rot

| Sr. | DISTRICT | %AGE |
|-----|--------------|------|
| 1 | BAHAWALNAGER | 26.2 |

BACTERIAL LEAF BLIGHT: On overall Punjab basis symptoms of Bacterial Blight

have been recorded on 2.57% spots during the week under report as compared to 4.2% during the same corresponding period of last year. As this crop is at maturing stage, hence its infestation will decrease during next week.



District wise percentage of hot spots of Bacterial leaf blight

| Sr. | DISTRICT | %AGE | Sr. | DISTRICT | %AGE |
|-----|------------|------|-----|----------------|------|
| 1 | M.B.DIN | 10.0 | 7 | KASUR | 3.0 |
| 2 | T.T. SINGH | 8.5 | 8 | SARGODHA | 2.9 |
| 3 | JHANG | 5.0 | 9 | LAHORE | 1.6 |
| 4 | NAROWAL | 4.8 | 10 | SHEIKHUPURA | 1.4 |
| 5 | FAISALABAD | 4.7 | 11 | NANKANA SAHIB. | 1.0 |
| 6 | SAHIWAL | 3.3 | 12 | SIALKOT | 0.9 |

BROWN LEAF SPOTS: On overall Punjab basis symptoms of Brown Leaf Spot

(BLS) have been recorded on 14.15% spots during the week under report as compared to 23.32% during the same corresponding period of last year. It is predicted that its infestation may increase during next week.



District wise percentage of hot spots of Brown Leaf Spots

| Sr. | DISTRICT | %AGE | Sr. | DISTRICT | %AGE |
|-----|-------------|------|-----|----------------|------|
| 1 | KHANEWAL | 100 | 10 | HAFIZABAD | 12.0 |
| 2 | NAROWAL | 26.9 | 11 | SARGODHA | 10.8 |
| 3 | KHUSHAB | 25 | 12 | NANKANA SAHIB. | 10.3 |
| 4 | M.B.DIN | 24 | 13 | GUJRAT | 10.0 |
| 5 | SHEIKHUPURA | 24 | 14 | CHINIOT | 9.9 |
| 6 | LAHORE | 23 | 15 | PAKPATTAN | 7.7 |
| 7 | SIALKOT | 17.4 | 16 | SAHIWAL | 6.7 |
| 8 | GUJRANWALA | 14.7 | 17 | FAISALABAD | 2.4 |
| 9 | T.T. SINGH | 12.8 | 18 | KASUR | 1.0 |

SHEATH BLIGHT: On overall Punjab basis symptoms of Sheath Blight have been

recorded on 1.34% spots during the week under report as compared to 0.29% during the same corresponding period of last year. As this crop is at maturing stage, hence its infestation will decrease during next week.

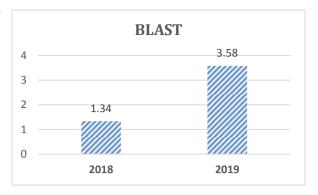


District wise percentage of hot spots of Sheath Blight

| Sr. | DISTRICT | %AGE |
|-----|--------------|------|
| 1 | BAHAWALNAGER | 31 |
| 2 | BAHAWALPUR | 7.0 |
| 3 | SARGODHA | 4 |
| 4 | T.T. SINGH | 2 |
| 5 | SHEIKHUPURA | 2 |

BLAST: On overall Punjab basis symptoms of Rice Blast have been recorded on

3.58% spots during the week under report as compared to 1.34% during the same corresponding period of last year. It is predicted that its infestation may increase during next week.



District wise percentage of hot spots of Rice Blast

| Sr. | DISTRICT | %AGE | Sr. | DISTRICT | %AGE |
|-----|--------------|------|-----|----------------|------|
| 1 | SARGODHA | 23 | 8 | SAHIWAL | 6.7 |
| 2 | D.G.KHAN | 17.6 | 9 | T.T. SINGH | 6.4 |
| 3 | BAHAWALNAGER | 12 | 10 | OKARA | 4.5 |
| 4 | RY Khan | 12 | 11 | PAKPATTAN | 2.6 |
| 5 | SIALKOT | 11 | 12 | NANKANA SAHIB. | 2.1 |
| 6 | KHUSHAB | 8 | 13 | KASUR | 2.0 |
| 7 | BAHAWALPUR | 7.0 | 14 | SHEIKHUPURA | 0.7 |
| | | | 15 | M.B.DIN | 0.7 |

Meteorological data of the current week 2019-2020

METEOROLOGICAL DATA FOR THE 3RD WEEK OF OCTOBER 2019, RICE ZONE 2019 2018 **Districts Temperature** Rainfall **Temperature** Rainfall R.H% RH% Max. Min. (mm) Max. Min. (mm) 31.8 19.1 33.1 20.2 0.0 Gujranwala 67.4 0.0 68.9 Hafizabad 19 72.34 9 32.4 18.3 67.4 0.0 33.6 Sialkot 38 32.8 60.6 48.0 36 31 61 0.0 17.7 67.3 0.0 Narowal 30.0 79.4 6.0 29.5 16.8 31.0 15.0 10.0 33.0 21.0 42.0 0.0 Gujrat 72.0 M.B.Din 30.0 14.0 56.0 2.0 30.1 14.5 57.0 0.0 Lahore 31.6 21.4 60.9 0.0 31.1 18.4 68.4 0.0 Sheikhupura 0.0 20.8 62.0 5.0 31.7 20.9 53.5 30.6 20.7 62.8 0.0 32.0 59.5 0.7 30.6 17.1 Ferozwala Nankana 32.4 18.3 57.2 13.0 30.6 17.0 65.8 0.0 Kasur 29.3 19.7 53.4 0.0 30.7 17.4 64.4 0.0 Faisalabad 20.1 69.7 10.0 32.4 18.3 74.0 0.0 34.0 32.8 19.2 17.7 24.57 63.86 0.0 Jhang 57 35 **Toba Tek Singh** 34.4 19.9 82.9 1.6 33.1 18.4 84.3 0 Sargodha 44.8 31.0 27.0 0.0 43.0 30.0 31.0 0.0 Khushab 30.3 19.0 76.0 5.5 28.5 19.2 66.7 0.0 21.4 27.1 77.4 0.0 Multan 34.4 81.5 0.0 15.6 Khanewal 35.0 20.8 70.3 0.0 34.8 22.1 64.0 0.0 Vehari 34.0 21.7 67.6 0.0 29.6 21.3 50.6 0.0 Lodhran 36.0 22.3 68.7 0.0 33.4 20.3 53.3 0.0 Sahiwal 33.9 20.0 0.0 32.4 18.8 60.6 0.0 66.4 **Pakpattan** 33.4 25.3 64.0 5.0 34.7 25.1 62.0 0.0 3.0 Okara 37.5 27.0 78.0 37.0 26.5 86.0 0.0 Bahawalpur 33.7 20.5 59.1 0.0 35.4 18.5 55.6 41.6 Bahawalnagar 35.3 20.7 57.7 0.0 31.8 17.3 49.8 0.0 R.Y.Khan 37.3 21.4 78.6 0.0 36.6 18.9 80.4 0.0 D.G. Khan 34.1 21.9 49.7 0.0 35.4 18.3 49.1 0.0 Muzaffar Garh 0.0 34.1 21.2 45.9 0.0 34.1 21.7 49.5 Rajanpur 35.0 24.0 59.5 0.0 33.2 20.7 44.8 0.0 Layyah 33.0 19.8 61.2 3.0 36.8 22.0 53.3 0.0 TOT/AVG 33.78 21.18 64.05 4.65 33.11 20.34 61.16 1.387

Weather forecast for next 7 day in rice zone

| Division | Dated | 22-0ct | 23-0ct | 24-0ct | 25-Oct | 26-0ct | 27-Oct | 28-Oct | |
|------------------------|------------|--------|--------|--------|--------|--------|--------|--------|--|
| | Max.Temp. | 33 | 32 | 32 | 32 | 32 | 32 | 31 | |
| Faisalabad | Min.Temp. | 18 | 20 | 18 | 18 | 16 | 16 | 18 | |
| | Humidity % | 28 | 28 | 29 | 28 | 29 | 27 | 15 | |
| | Max.Temp. | 32 | 32 | 32 | 29 | 31 | 32 | 30 | |
| Gujranwala | Min.Temp. | 17 | 17 | 16 | 15 | 13 | 13 | 16 | |
| | Humidity % | 29 | 27 | 29 | 29 | 30 | 27 | 16 | |
| | Max.Temp. | 31 | 31 | 30 | 29 | 29 | 29 | 31 | |
| Lahore | Min.Temp. | 17 | 17 | 16 | 15 | 14 | 14 | 18 | |
| | Humidity % | 42 | 41 | 41 | 42 | 43 | 47 | 17 | |
| | Max.Temp. | 33 | 32 | 32 | 32 | 32 | 32 | 32 | |
| Sargodha | Min.Temp. | 17 | 19 | 18 | 16 | 15 | 15 | 15 | |
| | Humidity % | 28 | 29 | 28 | 26 | 26 | 26 | 15 | |
| | Max.Temp. | 35 | 34 | 34 | 34 | 34 | 34 | 33 | |
| Multan | Min.Temp. | 18 | 19 | 18 | 17 | 16 | 16 | 18 | |
| | Humidity % | 22 | 24 | 24 | 24 | 23 | 21 | 13 | |
| | Max.Temp. | | | | 31.8 | | | | |
| Average Rice Region | Min.Temp. | 16.5 | | | | | | | |
| | Humidity % | | 27.8 | | | | | | |

Summary of weather forecast

Overall weather for seven days in rice zone during next week will remain less hot than previous week, cloudy and more chances of precipitation with an average 3-4°C decrease in temperature.

Forecast of Rice Pests:

Borer: This pest flourishes best in warm humid climate with optimum temperature 17-30 °C with relative humidity between 45-80%. The current weather conditions on overall Punjab basis (temp. Max. 33.78 °C, Min. 21.18 °C with R. humidity 64%) & forecast for the next week temp. Max. 31.8 °C, Min. 16.5 °C with R. humidity

27.8%). Keeping in view the temperature for current week and weather forecast of next week, it is predicted that population of this pest may decrease during the coming week as the temperature remain favorable for the development of this pest.

Leaf Folder: This pest flourishes best in warm humid climate with optimum temperature 25-30°C. The current weather conditions on overall Punjab basis ((temp. Max. 33.78 °C, Min. 21.18 °C with R. humidity 64%) & forecast for the next week temp. Max. 31.8 °C, Min. 16.5 °C with R. humidity 27.8%). Keeping in view the temperature for current week and weather forecast of next week, it is predicted that population of this pest may decrease during the coming week as the temperature remain favorable for the development of this pest.

White-backed plant hopper: This pest flourishes best in warm humid climate with optimum temperature 25-29°C with relative humidity between 80-90%. The current weather conditions on overall Punjab basis (temp. Max. 33.78 °C, Min. 21.18 °C with R. humidity 64%) & forecast for the next week temp. Max. 31.8 °C, Min. 16.5 °C with R. humidity 27.8%). Keeping in view the temperature for current week and weather forecast of next week, it is predicted that population of this pest may increase during the coming week as the temperature remain favorable for the development of this pest.

Brown plant hopper: This pest flourishes best in warm humid climate with optimum temperature 28-30°C with relative humidity below 80-90%. The current weather conditions on overall Punjab basis (temp. Max. 33.78 °C, Min. 21.18 °C with R. humidity 64%) & forecast for the next week temp. Max. 31.8 °C, Min. 16.5 °C with R. humidity 27.8%). Keeping in view the temperature for current week and weather forecast of next week, it is predicted that population of this pest may increase during the coming week as the temperature remain favorable for the development of this pest.

Toka: This pest flourishes best in warm humid climate with optimum temperature 24-40°C with relative humidity between 30-80%. The current weather conditions on overall Punjab basis (temp. Max. 33.78 °C, Min. 21.18 °C with R. humidity 64%) & forecast for the next week temp. Max. 31.8 °C, Min. 16.5 °C with R. humidity 27.8%). Keeping in view the temperature for current week and weather forecast of next week, it is predicted that population of this pest may increase during the coming week as the temperature remain favorable for the development of this pest.

Foot rot: High humidity and cloudy weather during heading stage are favorable for the development of foot rot of rice. The fungus have a wide range of temperature for optimum growth which is between 30-35 °C. The current weather conditions on overall Punjab basis (temp. Max. 33.78 °C, Min. 21.18 °C with R. humidity 64%) & forecast for the next week temp. Max. 31.8 °C, Min. 16.5 °C with R. humidity 27.8%). Keeping in view the temperature for current week and weather forecast of next week, it is predicted that population of this pest may increase during the coming week as the temperature remain favorable for the development of this disease.

Bacterial Leaf Blight: Heavy rain, heavy dew, flooding, deep irrigation water are favorable factors for the development of disease. Temperature for optimum growth is between 25-34 °C with relative humidity above 70%. The current weather conditions on overall Punjab basis (temp. Max. 33.78 °C, Min. 21.18 °C with R. humidity 64%) & forecast for the next week temp. Max. 31.8 °C, Min. 16.5 °C with R. humidity 27.8%). Keeping in view the temperature for current week and weather forecast of next week, it is predicted that population of this pest may increase during the coming week as the temperature remain favorable for the development of this disease.

Brown Leaf spots: Non-flooded and nutrient deficient soils or soils with accumulation of toxic substances are favorable for the development of disease. Temperature for optimum growth is between 16-36 °C with relative humidity from 86-100%. The current weather conditions on overall Punjab basis (temp. Max. 33.78 °C, Min. 21.18 °C with R. humidity 64%) & forecast for the next week temp. Max. 31.8 °C, Min. 16.5 °C with R. humidity 27.8%). Keeping in view the temperature for current week and weather forecast of next week, it is predicted that population of this pest may increase during the coming week as the temperature remain favorable for the development of this disease.

Sheath Blight: Crop plants during rainy season are more vulnerable to the disease. Temperature for optimum growth is between 28-32 °C with relative humidity from 85-100%. The current weather conditions on overall Punjab basis (temp. Max. 33.78 °C, Min. 21.18 °C with R. humidity 64%) & forecast for the next week temp. Max. 31.8 °C, Min. 16.5 °C with R. humidity 27.8%). Keeping in view the temperature for current week and weather forecast of next week, it is predicted that population of

this pest may increase during the coming week as the temperature remain favorable for the development of this disease.

Blast: Intermittent drizzles, cloudy weather, more of rainy days, Low night temperature and longer duration of dew are favorable factors for the development of disease. Temperature for optimum growth is between 25-30 °C with relative humidity between 93-99%. The current weather conditions on overall Punjab basis (temp. Max. 33.78 °C, Min. 21.18 °C with R. humidity 64%) & forecast for the next week temp. Max. 31.8 °C, Min. 16.5 °C with R. humidity 27.8%). Keeping in view the temperature for current week and weather forecast of next week, it is predicted that population of this pest may increase during the coming week as the temperature remain favorable for the development of this disease.

RECOMMENDATION

RICE BORER MANAGEMENT

- Use resistant varieties.
- Discard the infested plants while transplanting.
- Ensure proper timing of planting and synchronous planting, harvest crops at ground level to remove the larvae in stubble, remove stubble and volunteer rice, plow and flood the field.
- At seedbed and transplanting, handpick and destroy egg masses.
- Raise level of irrigation water periodically to submerge the eggs deposited on the lower parts of the plant.
- Clipp off the tips of the seedlings at the time of transplanting because the
 eggs of yellow and white stem borers are laid near the tip of the leaf blade. It
 will reduce a considerable number of egg masses and young larvae of the
 stem borers.
- Install light traps up to September to monitor moth population of stem borers.
- Use balanced Fertilizers (NPK) within 45 days after transplanting of nursery.
- Complete application of urea up to 31st August because due to late application of Urea, the plant becomes succulent and dark-green which attracts the insects, especially stem borers and leaf roller and helps in their rapid multiplication.

BROWN LEAF SPOT MANAGEMENT

- Use resistant varieties.
- Contact your local agriculture office for an up-to-date list of available varieties.
- Follow rice with a different crop, or fallow period.
- Avoid ratooning.
- Flood and plow field after harvesting if possible.
- Remove grassy weeds from fields and borders.
- Reduce density of planting.

FOOT ROT SPOT MANAGEMENT

- Avoid sowing of seed obtained from infected crop.
- Uproot the diseased plants and destroy them.
- Use Potash 1 Bag within 14 days.

BROWN LEAF SPOT MANAGEMENT

• Control the pest with one of the following pesticides

| S# | Common Name | Brand Name | Dose / Acre |
|----|---------------------|----------------------|-------------|
| 1 | Propineb 70 WP | Gift, Cover, Protest | 800 gm |
| 2 | Mancozeb 80 WP | Shelter, Dithane-M | 800 gm |
| 3 | Propiconazole 25 EC | Tilt | 80 ml |

BACTERIAL LEAF BLIGHT MANAGEMENT

- Use disease free seeds for next crop.
- Spray copper based fungicides.

PADDY BLAST MANAGEMENT

- For leaf blast, reflood if field has been drained. Maintain water level at 3-4 inches to ensure that soil is covered.
- Control the pest with one of the following pesticides

| S# | Common Name | Brand Name | Dose / Acre |
|----|-------------------|------------|-------------|
| 1 | Kasugamycin 6% WP | Fork | 250 gm |

| 2 | Trifloxystrobin+Tebuconazole 75%WP | Nativo | 65 gm |
|---|------------------------------------|---------|--------|
| 3 | Azoxystrobin 25 % SC | Primacy | 200 ml |
| 4 | Difenoconazole 250 EC | Score | 125 ml |

ECONOMIC THRESHOLD LEVELS OF RICE PESTS

| INSECT PESTS | ECONOMIC THRESHOLD LEVELS | |
|--------------------|---|--|
| Borers (White, | 0.5% attack on rice nursery while 8-10 Moth/Trap/Night & 5% dead heart on | |
| Yellow & Pink) | rice crop. | |
| Toka | 3 per net on rice nursery & 5 on rice crop. | |
| Leaf Folder | 2 rolled leaves per plant in July-August & 3 rolled leaves per plant in | |
| Lear 1 older | September-October. | |
| Brown Plant Hopper | 15 Nymphs or Adults per plant in July-August & 20 Nymphs or Adults per | |
| Brown Flant Hopper | plant in September-October. Or 7-10 Nymphs or Adults per net | |
| White Backed Plant | nite Backed Plant | |
| Hopper | plant in September-October. Or 7-10 Nymphs or Adults per net | |
| Hispa | 1 per plant | |
| Diseases | On appearance | |